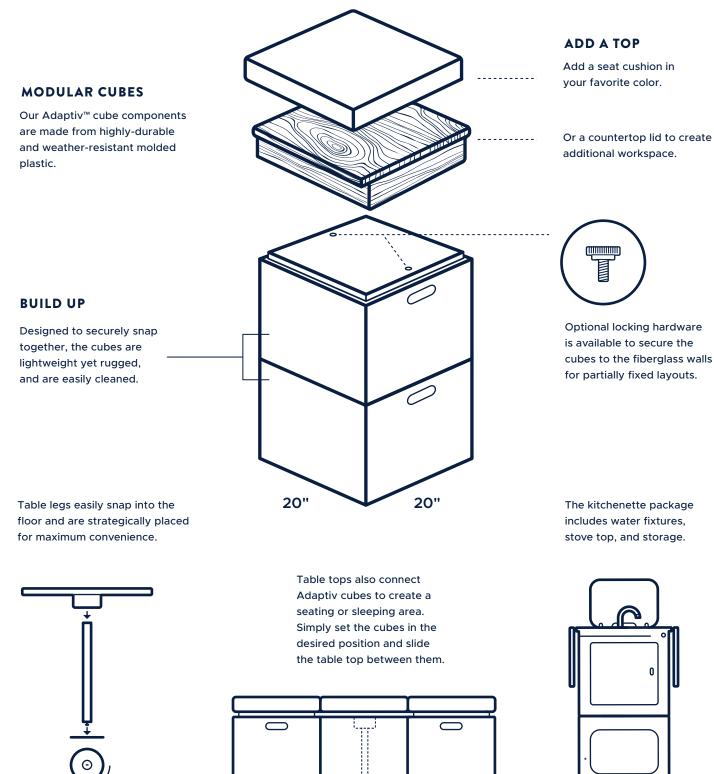


HC1 ADAPTIV™ COMPONENTS

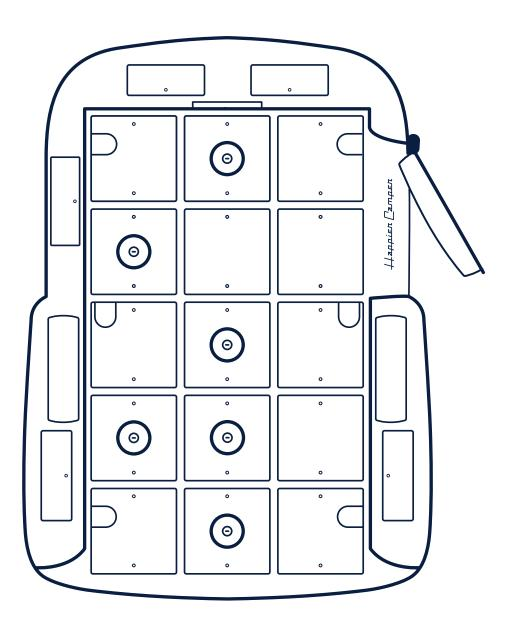


ADAPTIV™ BENCH / BED

ADAPTIV™ NESTING TABLE TOP

STANDARD KITCHENETTE

HC1 ADAPTIV™ INTERIOR

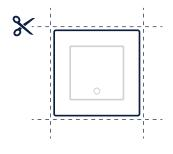


The modular floor of the HC1 is made of 1.5" thick honeycomb fiberglass. It's super strong yet incredibly light.

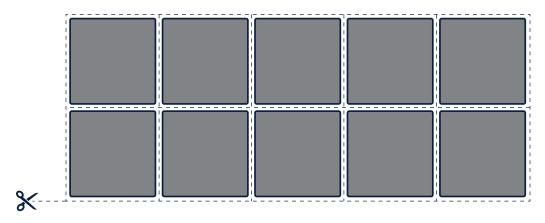
Grooves are embedded in the floor to hold the Adaptiv $^{\text{\tiny{TM}}}$ cube components in place — just like Lego $^{\circ}$.

Create your own layout quickly and easily using our unique floor grid.

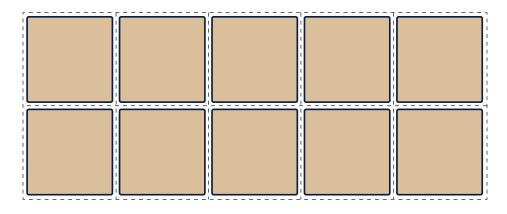
Please cut out the Adaptiv $^{\text{m}}$ components on the following pages to create your dream configuration.



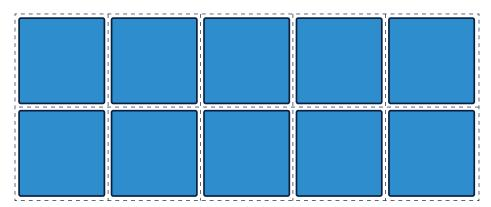
CHARCOAL GRAY CUSHION



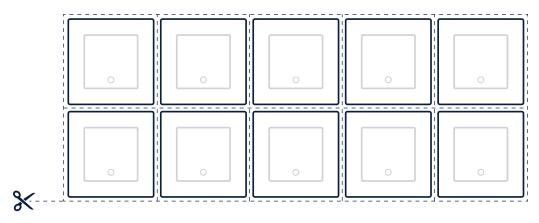
HEATHER BEIGE CUSHION



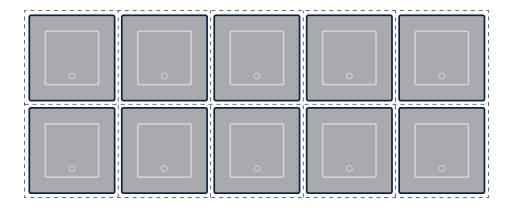
PACIFIC BLUE CUSHION



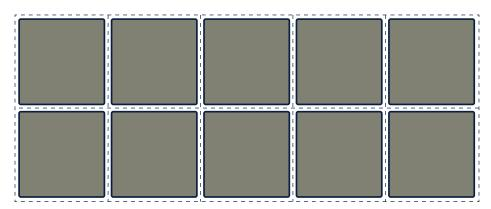
WHITE ADAPTIV™ CUBE



GRAY ADAPTIV™ CUBE

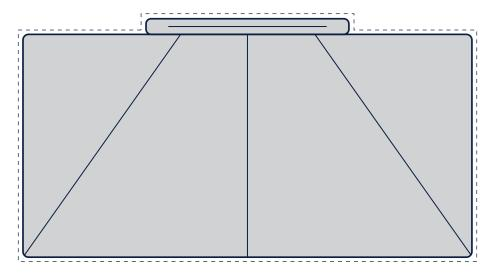


FLOOR PANELS



SHADY BOY AWNING * NOT TO SCALE

TRIPLE TABLE TOP






KITCHENETTE

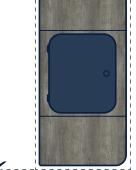
SINGLE TABLE TOP

DOUBLE TABLE TOP





FOLDING CUSHION





PANTRY & CLOSET

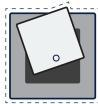








COOLER CUBE



OUTDOOR PATIO BASE



DRY FLUSH TOILET

